# Item No.: SL650 Series

(Power: 50w - 100w)



**Materials** 

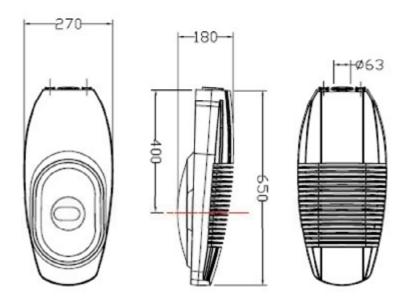
- High quality Die-casting aluminum alloy.
- Anodized and powder coated to assure the anti-corrosion performance.
- 3.5mm lead-free toughened glass with high light transmission.
- High power ceramic encapsulation multi-chip LED, Bridgelux Chip.

#### **Features**

- Light distribution is similar to the bat wing, suitable for street lighting.
- Lamp's Efficiency: >85%, Power factor>0.95
- Patented technology for LED encapsulation (COB)
- Input voltage: AC 85V-265V (50-60Hz); DC24V (Available for solar energy system)
- Protection level: IP65, Insulation Class: CLASS 1.
- Lifespan: 50,000 hours, Lumens depreciation: <3% after 5000 hours
- Environment friendly, no UV
- GB7000.1, IEC60598, IEC61347, EN55015 test compliance.

## LED STREET LIGHT - SL650 SERIES (50W-100W)

# **Drawing**

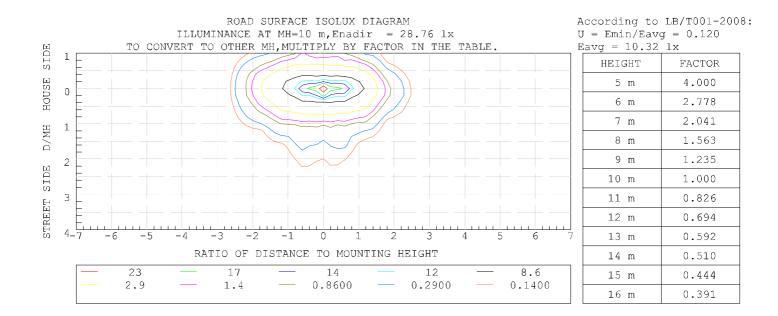


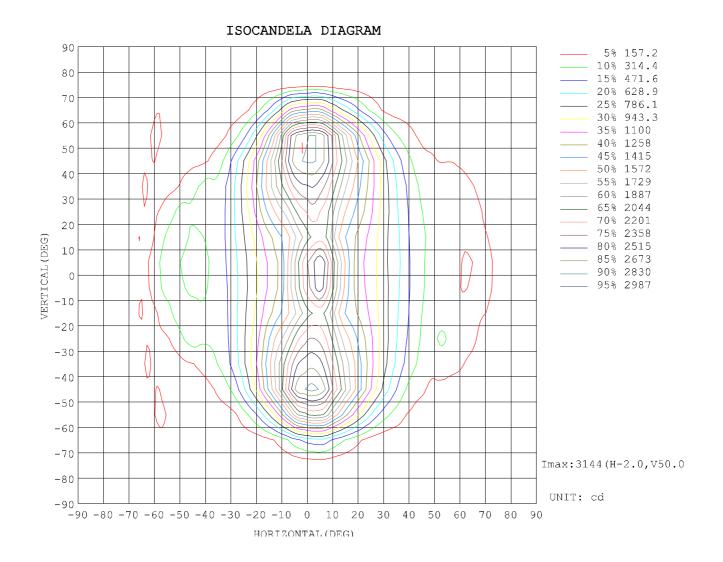
### **Parameters**

Input Voltage		AC85V-265V, DC24V(≤80W)
Frequency Range		50Hz - 60Hz (AC)
Total Harmonic Distortion		≤ 9 %
Power Factor		> 0.9
LED Quantity		1 pcs
LED Power Consumption		50W - 100W
LED Luminous Efficiency		100 LM/W; 130 LM/W
Lamp's Efficiency		> 85 %
Lighting Distribution Types		Type III
Illuminance Uniformity		> 0.4
Color Temperature (CCT)	WW	3000K - 3500K - 4000K
	PW	4500K - 5000K - 5500K
	CW	6000K - 6500K - 7000K
Color Rendering Index	WW	Ra> 75
	PW,CW	Ra> 78
Working Temperature		-40°C ~ +55°C
Storage Temperature		-25°C ~ +65°C
IP Grade		IP65
Working Life-span		50,000h
Color of Fixture		Grey
Net Weight		10.3 kg

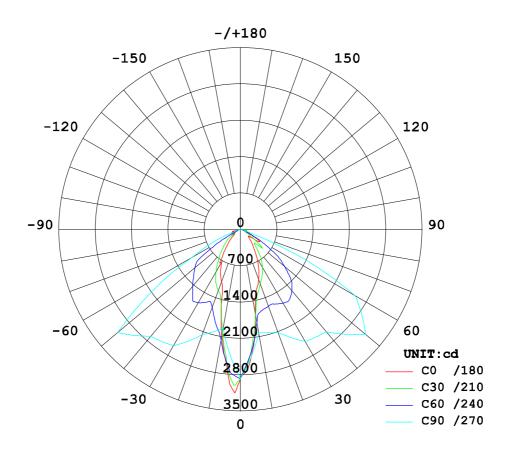
#### LED STREET LIGHT - SL650 SERIES (50W-100W)

### Road Surface Isolux Diagram (60w)





## **Intensity Distribution Diagram (60w)**



# Packing Info

Package size: 78x22x33cm, 1 Piece/Carton, G.W.: 12 KGS



Tel: +86 755-33154377 Fax: +86 755-25828879 E-mail: <u>info@feellights.com</u> <u>http://www.feellights.com</u>